

WEST CONTRA COSTA UNIFIED SCHOOL DISTRICT 2014 - 2015 LCAP OVERVIEW

Local Control Funding Formula (LCFF)

The LCFF is California's new formula for determining the level of state funding provided to school districts, and will bring a significant increase in funding to the West Contra Costa Unified School District over the next eight years.

The new funding is dedicated to improve the learning outcomes for three groups of students: English Learners (EL), low income (LI), and Foster Youth (FY).

Types of LCFF Funding:

BASE = equal per student funding based on grade spans

SUPPLEMENTAL = funding district receives based on number of EL, LI, FY unduplicated students

CONCENTRATION = funding district receives due to having more than 55% unduplicated students

THE LCFF AND THE LCAP



Local Control Accountability Plan (LCAP)

The LCAP is the district's 3-year plan for how it will use state LCFF funding to serve all students, including English learners, low-income students, and foster youth.

The state-mandated LCAP template includes 3 sections:

1) Stakeholder Engagement,

2) Goals & Progress Indicators, and

3) Actions, Services & Expenditures.

WCCUSD's LCAP addresses the 8 State Priorities through its:

14 Goals

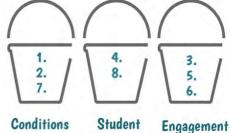




DISTRICT OVERVIEW

Foster Youth

8 State Priorities _____ 1. Basic Services 2. Academic Standards 3. Parent Involvement 4. Student Achievement 5. Student Engagement 6. School Climate 7. Course Access 8. Other Outcomes Each State Priority must be addressed and is grouped into 3 areas:



Student Ethnicity

Asian (11%, 3,379)

African American (19%, 5,956)

of Learning Outcomes

District's Goal:

To become a Full Service Community Schools district to meet the needs of our students, ensuring they are college and career ready, able to make life choice with productive and positive outcomes



3,211 Staff

2.254 Full-time

957 Part-time



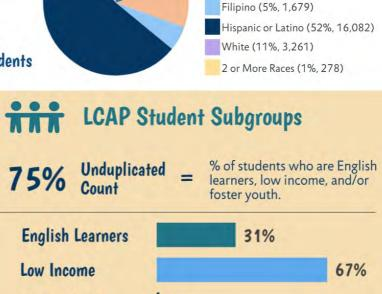
37 Elementary Schools 6 Middle Schools 7 High Schools **4** Alternative Schools



\$303,828,730 **Annual Budget** (LCFF, Federal, Grants)

30,277 PreK-12 Students





1%

STAKEHOLDER ENGAGEMENT

LCAP Development

The 6 overall strategies of the district's Strategic Plan provided the organizing framework for district LCAP planning. The strategies were aligned with the 8 State LCAP Priorities. The goals, emerged as strategic plan objectives, were consolidated with the LCAP requirements and guided the development of LCAP measures and targets.

LCAP Stakeholder Input



DLCAP Committee

The District LCAP committee, consists of parents or guardians and current students. Parent and student members represent the 6 school families, and 14 community organizations. DLCAP meets throughout the year providing feedback on the LCAP and progress updates, in addition to advising the school board.

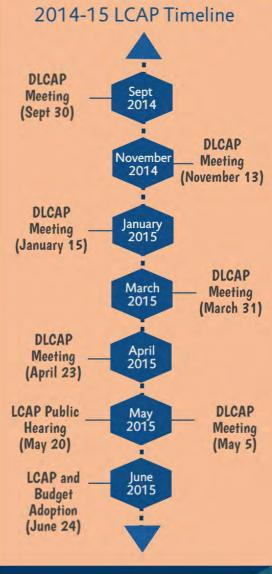
For a list of DLCAP Committee Members, please visit our LCAP website: http://www.wccusd.net/lcap.

WCCUSD LCAP GOALS

The 14 LCAP Goals are aligned with the 8 State Priority Areas, in addition to the Strategic Plan Report objectives:

- 1) Improve student achievement for all students
- 2) Accelerate student learning increases for ELL and low income students
- 3) Improve collaboration and autonomy at schools
- 4) Recruit and train high quality teachers and principals
- 5) Improve instructional practice through professional development and professional learning communities at schools
- Increase parent engagement, involvement, and satisfaction
- 7) Increase community engagement and satisfaction

- 8) Allocate services to ELL and low income students
- 9) Improve student engagement and climate outcomes
- 10) Improve practices that build trust through transparency, data sharing, and communication
- 11) Improve data collection and management systems
- 12) Accelerate implementation of best practices and earned autonomy in schools
- 13) Integrate technology in classrooms to improve student learning
- 14) Provide basic services to all students



LCAP PROGRESS INDICATORS

increase by at least 2%

increase by at least 2%

increase by at least 2%

increase by at least 3%

decrease by at least 3%

increase by at least 2%

decrease by at least 3%

increase by at least 3%



Selected Progress Indicators

There are 49 total indicators in the district's LCAP. Below is a selection:

- Cohort Graduation Rate (80%)
- CAHSEE 10th Grade ELA Pass Rate (71%)

CAHSEE 10th Grade Math Pass Rate (71%)

Annual CELDT Proficiency (27%)

Number of Suspensions (3701)

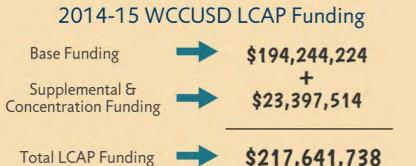
AP Exam Pass Rate (33%)

Chronically Absent Rate (17%)

New Teacher Retention Rate (48%)

For complete list of indicators, please visit our LCAP website: http://www.wccusd.net/lcap. Progress Indicators may be found on page 6 of our LCAP document.

ACTIONS, SERVICES, & RELATED BUDGET







Actions and Services

There are 47 total Actions and Services in the district's LCAP, which fall into three categories:



ACADEMICS 31 Actions/Services

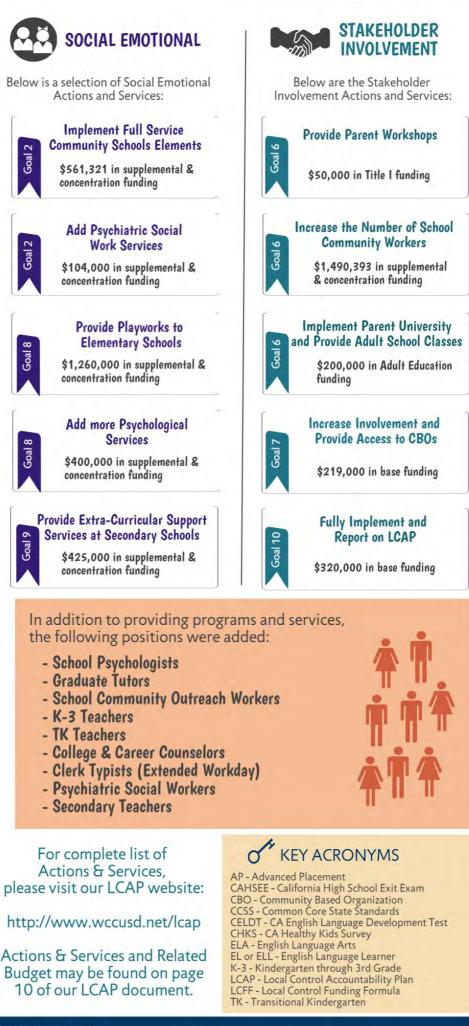
SOCIAL EMOTIONAL

11 Actions/Services



Selected Actions/Services & Budget





WEST CONTRA COSTA UNIFIED SCHOOL DISTRICT

1108 Bissell Avenue, Richmond CA 94801 | (510) 231-1100 | LCAP Website: http://www.wccusd.net/lcap