

# **Creating Futures**



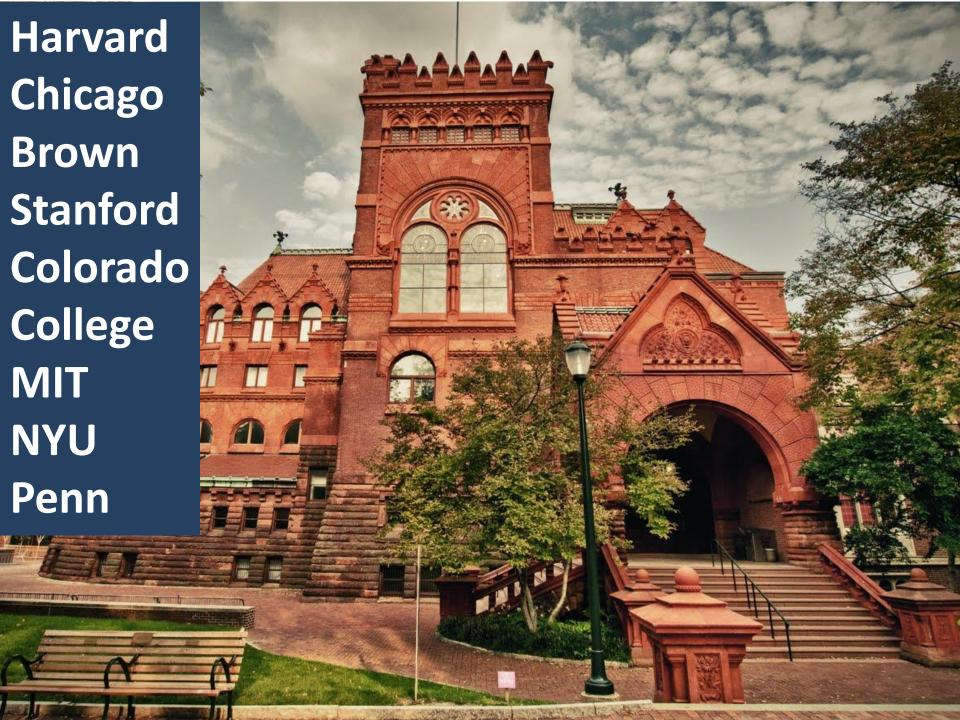
That Won't Happen Without Us

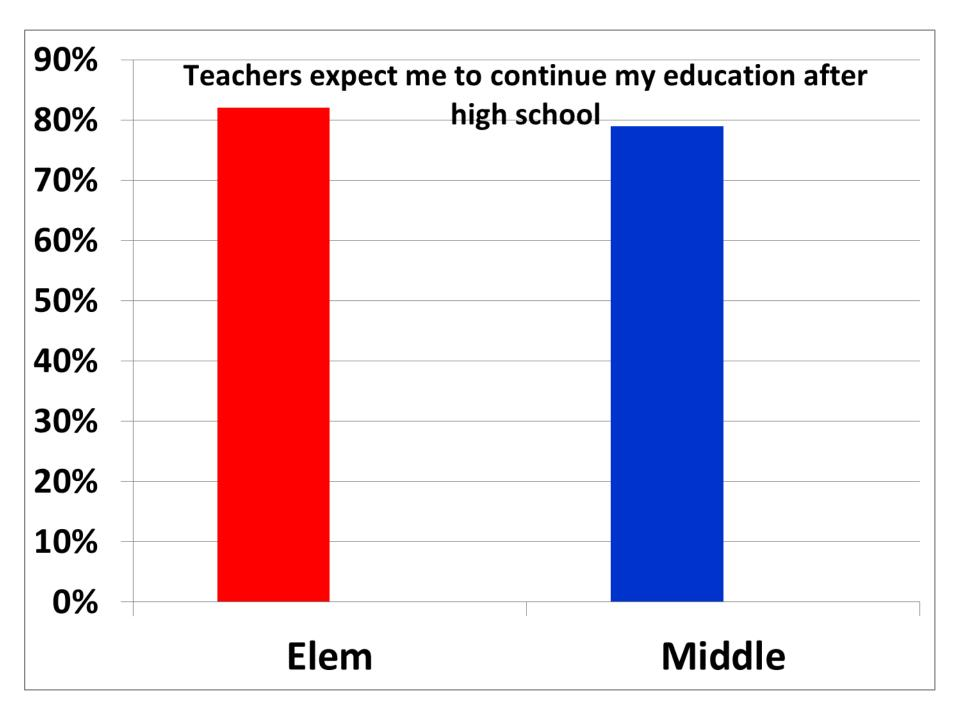


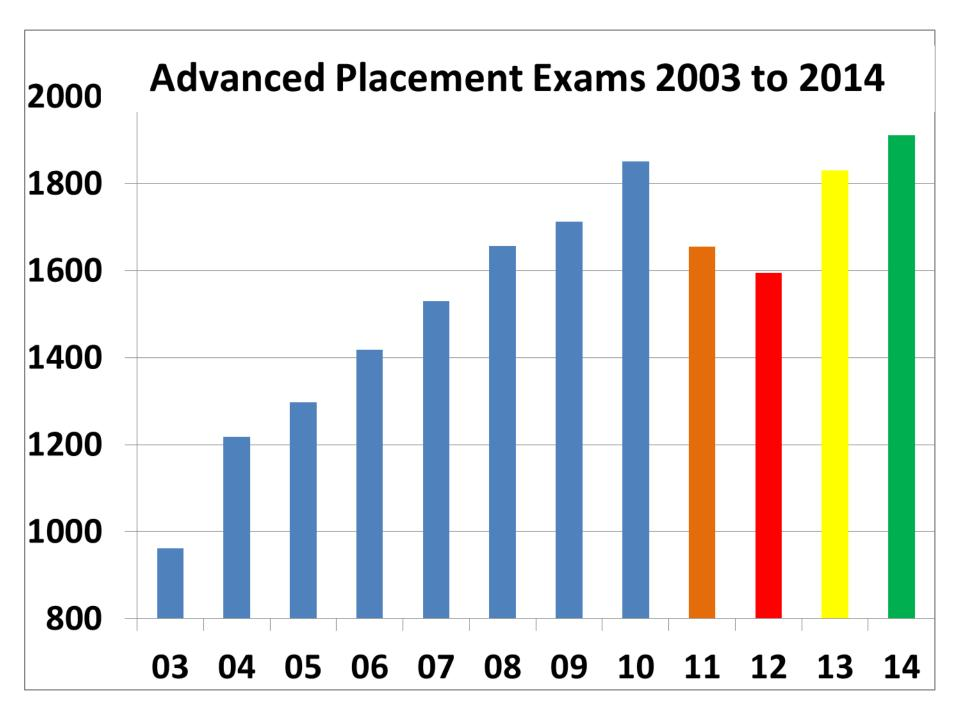


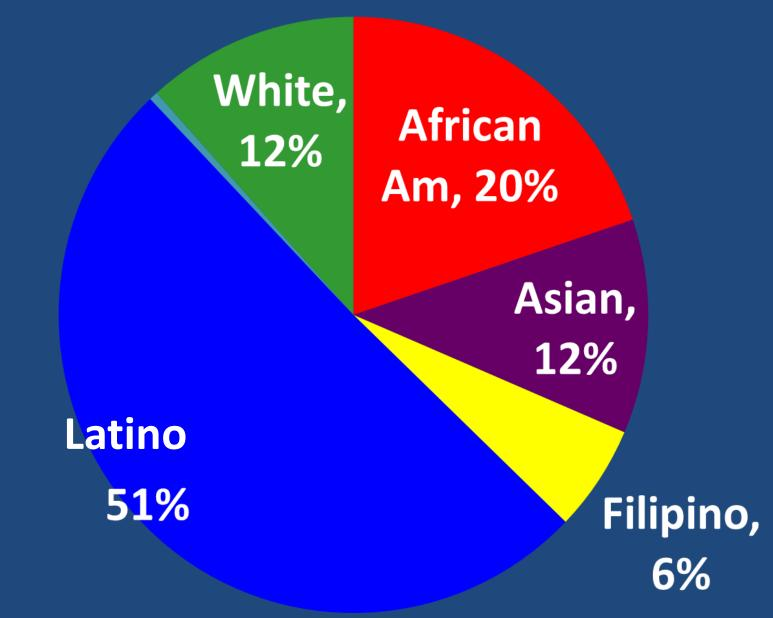












2014-15 Enrollment: 30,551

### Charter Schools in WCCUSD - Enrollment

School	07-08
Manzanita	<b>150</b>
Leaderhip	311
Rich. College P	84
<b>Making Waves</b>	100
W. County	63
Total	708

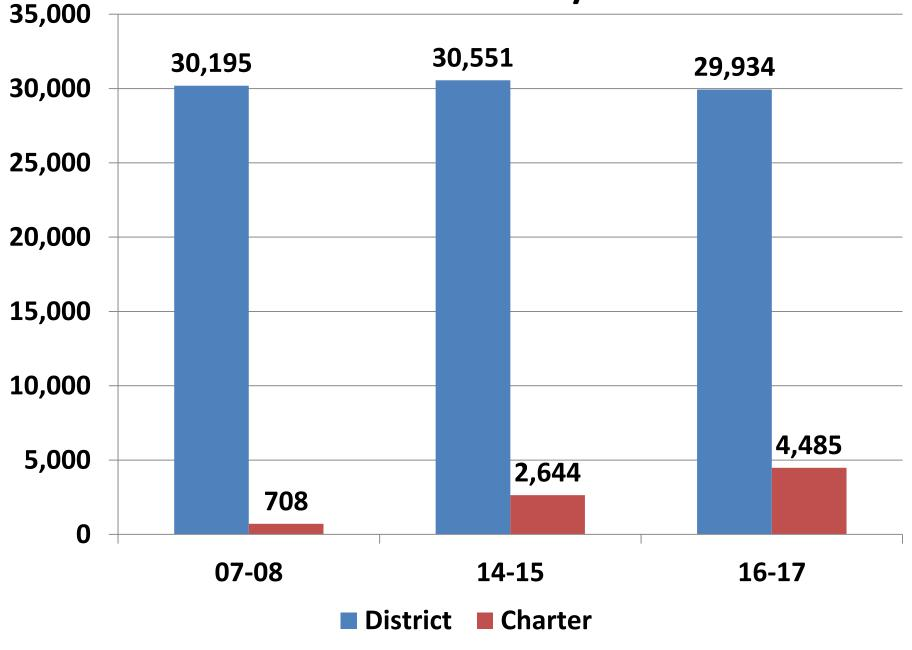
#### **Charter Schools in WCCUSD - Enrollment**

School	07-08	School	14-15
Manzanita	150	Manzanita	153
Leaderhip	311	Leadership	488
Rich. College P	84	Rich. College Prep	447
<b>Making Waves</b>	100	Making Waves	747
W. County	63	Benito Juarez	160
Total	708	Rich. Charter Acad	225
		Caliber	306
		Summit	118
		Total	2644

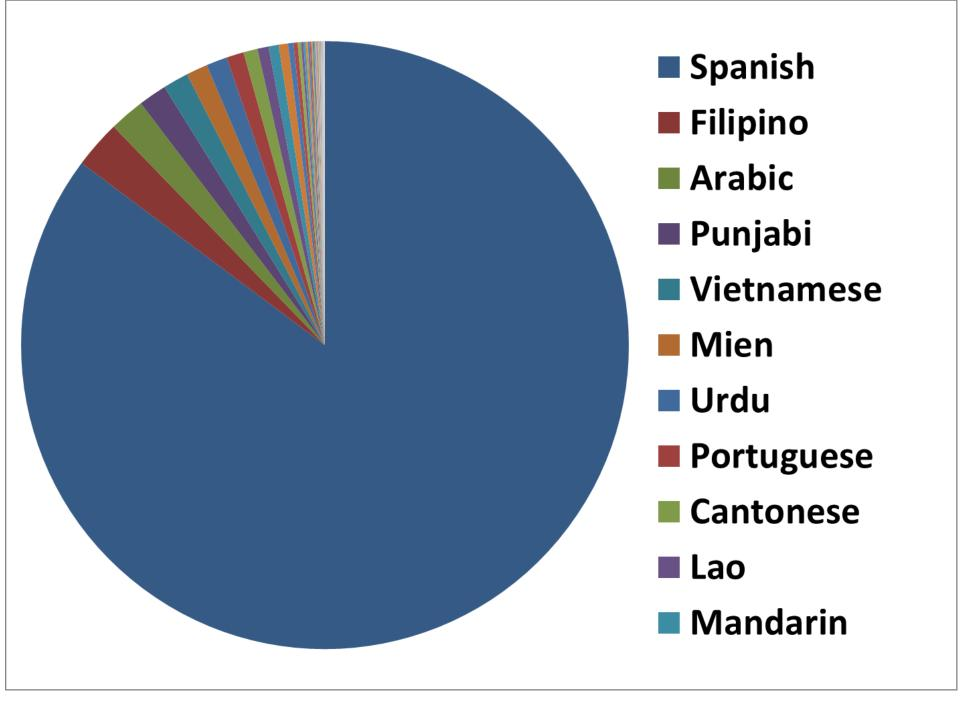
#### **Charter Schools in WCCUSD - Enrollment**

School	07-08	School	14-15	School	16-17
Manzanita	150	Manzanita	153	Manzanita	154
Leaderhip	311	Leadership	488	Leadership	538
Rich. College P	84	Rich. College Prep	447	Rich. College Prep	450
<b>Making Waves</b>	100	Making Waves	747	<b>Making Waves</b>	800
W. County	63	Benito Juarez	160	Benito Juarez	290
Total	708	Rich. Charter Acad	225	Rich. Charter Acad	240
		Caliber	306	Caliber	800
		Summit	118	Summit	348
		Total	2644	Aspire Tech	260
				Aspire College Prep	405
				John Henry HS	200
					4485

#### **Enrollment – WCCUSD / Charter Schools**



# 9,350 English Language Learners Elementa Be Safe! 80+ Languages























#### **Bond Program Overview**

 The current issuance schedule assumes a tax rate of \$48 per \$100,000 of assessed value, up to 40-year maturity structure and 4% AV growth

Year	Series	2010 Measure D	2012 Measure E	Total
	Previously Issued	\$140,000,000	\$85,000,000	\$225,000,000
2014-15	Elec. 2010 Ser. C Elec. 2012 Ser. B	50,000,000	85,000,000	135,000,000
2016-17	Elec. 2010 Ser. D Elec. 2012 Ser. C	60,000,000	65,000,000	125,000,000
2018-19	Elec. 2010 Ser. E Elec. 2012 Ser. D	65,000,000	60,000,000	125,000,000
2020-21	Elec. 2010 Ser. F Elec. 2012 Ser. E	44,714,718	56,963,559	101,678,277
2045	Elec. 2010 Ser. G Elec. 2012 Ser. F	20,285,282	8,036,441	28,321,723
		\$380,000,000	\$360,000,000	\$740,000,000

# Active Project Schedule

<u>2014-15</u>	<u>2015-16</u>	<u>2016-17</u>	<u>2017-18</u>
Coronado	Coronado		
DeAnza	DeAnza		
Downer			
El Cerrito HS	El Cerrito HS		
Greenwood/LPS	Greenwood/LPS		
Helms			
Swim Center @KHS	Swim Center @ KHS		
Korematsu	Korematsu		
Nystrom	Nystrom	Nystrom	
Ohlone			
Pinole Valley HS	Pinole Valley HS	Pinole Valley HS	Pinole Valley HS
Pinole MS			
Montalvin			
Technology	Technology	Technology	Technology

### Major Upcoming Projects

Valley View ES - replacement

Fairmont ES - replacement

Stege ES - replacement

Ohlone ES – Multipurpose/Kinder

Richmond HS – Buildings A/B

Cameron ES

Lake ES

Highland ES

Olinda ES

Shannon ES

Wilson ES

Hercules Middle/HS

DSA approved

DSA Approval mid-2015

DSA Approval late 2015

Design changes needed

DSA Approval mid-2015

Master Plan - Late 2015

Master Plan-Spring 2015

Master Plan-Complete

Master Plan-Summer 2015

Master Plan-Late 2015

Master Plan-Complete

Master Plan-Complete

# BEST PRACTICES – ELEMENTS OF LONG RANGE FACILITIES MASTER PLANS

- Research and Discovery
- **❖** Facilities Needs Assessment & Related Costs
- Capacity & Utilization Study
- Demographics & Enrollment Projections
- Educational Specification Review
- Community Outreach & Input
- Implementation









# Local Control Accountability Plan (LCAP)





## College and Career Readiness





# Improve achievement for all students

# Accelerate learning increases for ELL & low income students



## Family Involvement




### Student engagement & climate





#### **Full Services Community Schools**



**Expanding Visual & Performing Arts** 



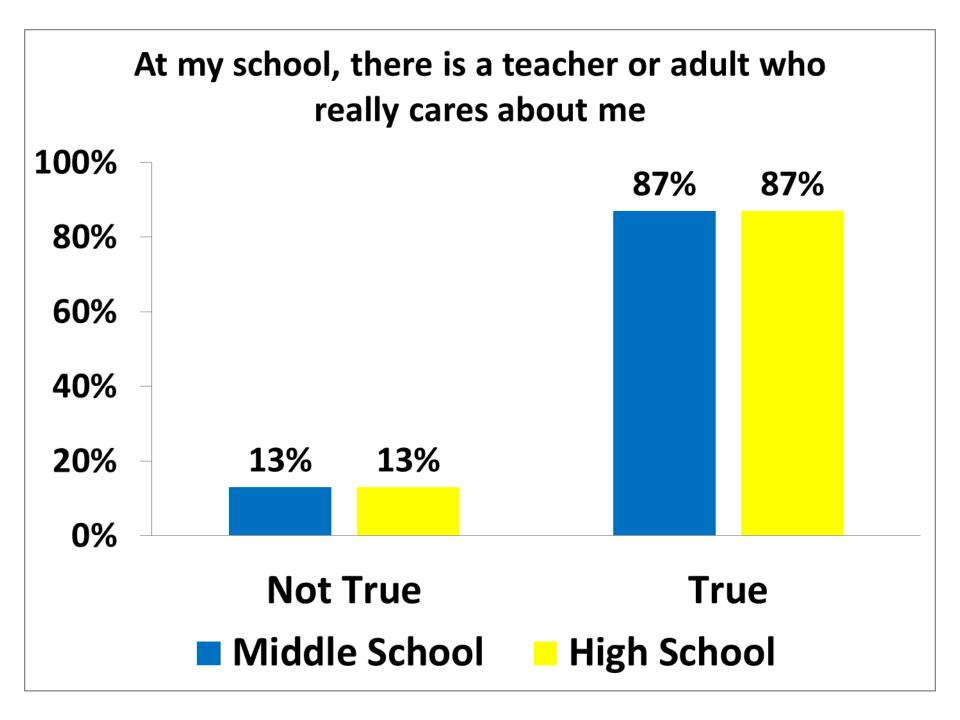


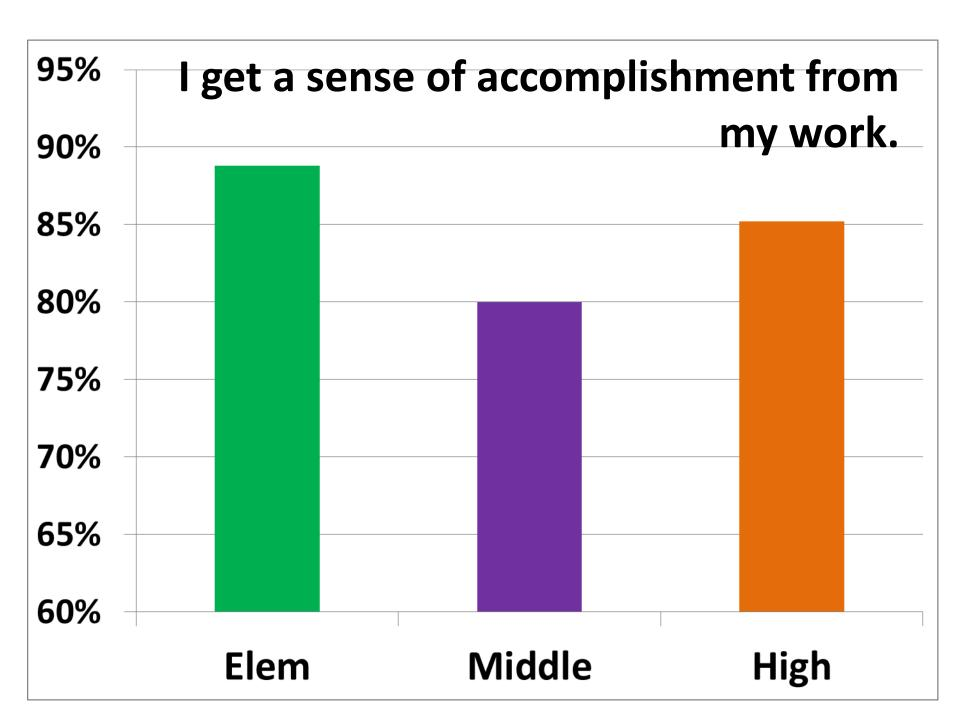
**School Safety & Climate** 

## Tech Plan: 1 to 1 computing
















#### **Ivy League Connection**



Women in Leadership Brown University – Summer 2014



